

208-600 Volt

PS150-01 60 Hz / 1800 RPM

150 kWe Standby

Ratings

	240V	208V	240V	480V	600V
Phase	1	3	3	3	3
PF	1.0	0.8	0.8	0.8	0.8
Hz	60	60	60	60	60
Generator Model	431CSL6206	364CSL1608	364CSL1608	364CSL1608	431PSL6240
Connection	12 LEAD ZIG-ZAG	12 LEAD WYE	12 LEAD DELTA	12 LEAD WYE	4 LEAD WYE
kWe Nat (LP)	150 (125)	150 (125)	150 (125)	150 (125)	150 (125)
AMPS Nat (LP)	625 (521)	521 (434)	452 (376)	226 (188)	181 (151)
Temp Rise	130°C / 27°C	130°C / 27°C	130°C / 27°C	130°C / 27°C	130°C / 27°C

Standard Equipment

Engine

- ► Radiator Cooled Unit Mounted (50°C)
- ▶ Blower Fan & Fan Drive
- ► Starter & Alternator
- ▶ Oil Pump & Filter
- ► Oil Drain Extension w/Valve
- ▶ Governor Electronic Isochronous
- ▶ 12V Battery System & Cables
- ► Air Cleaner (Dry Single Stage)
- ▶ Flexible Fuel Connector
- ▶ EPA Certified

Listing Certifications

- ▶ UL 2200 Listed
- ▶ cUL Listed
- ► CSA Certified
- ▶ Seismic Certified to IBC 2018
- ▶ NFPA 110 Compliant

Generator

- ▶ Brushless Single Bearing
- ► Automatic Voltage Regulator
- ▶ ± 1% Voltage Regulation
- ▶ 4 Pole, Rotating Field
- ▶ 130°C Standby Temperature Rise
- ▶ 100% of Rated Load One Step
- ▶ 5% Maximum Harmonic Content
- ► NEMA MG 1, IEEE and ANSI Standards Compliance for Temperature Rise

Additional

- ▶ Single Source Supplier
- ▶ Microprocessor Based Digital Control
- ▶ Interface Connection Box
- ▶ Control Panel Mounted in NEMA 12 Enclosure
- ▶ Base Formed Steel
- ▶ Main Line Circuit Breaker Mounted & Wired
- ▶ Catalyst / Silencer Mounted
- ▶ Battery Charger 12V 6 Amp
- ► Jacket Water Heater -20°F 1500W 120V w/Isolation Valves
- ▶ Vibration Isolation Mounts
- ► Radiator Duct Flange (OPU Only)
- ▶ 2YR / 2000HR Standby Warranty
- ▶ Standard Colors White / Gray

PS150-01 1 of 4

150 kWe



Application Data

Engine			
Manufacturer:	Power Solutions International	Displacement - Cu. In. (lit):	535 (8.80)
Model:	8.8LTCAC	Bore - in. (cm) x Stroke - in. (cm):	4.35 (11.0) x 4.50 (11.4)
Type:	4-Cycle	Compression Ratio:	10.1:1
Aspiration:	Turbo Charged, CAC	Rated RPM:	1800
Cylinder Arrangement:	8 Cylinder Vee	Max HP Stby (kWm):	261 (195)

Exhaust System		Standby
Gas Temp. (Stack): °F (°C)		1,350 (732)
Gas Volume at Stack Temp: CFM (m³/min)		1,178 (33.3)
Maximum Allowable Exhaust Restriction: in. H ₂ O (kPa)		40.8 (10.2)
Cooling System		
Ambient Capacity of Radiator: °F (°C)		122 (50.0)
Maximum Allowable Static Pressure on Rad. Exhaust: in. H ₂ O (kPa)		0.50 (0.12)
Water Pump Flow Rate: GPM (lit/min)		33.0 (125)
Heat Rejection to Coolant: BTUM (kW)		5,021 (87.9)
Heat Rejection to CAC: BTUM (kW)		642 (11.2)
Heat Radiated to Ambient: BTUM (kW)		1,921 (33.6)
Air Requirements		
Aspirating: CFM (m³/min)		365 (10.3)
Air Flow Required for Rad. Cooled Unit: CFM (m³/min)		12,000 (340)
Air Flow Required for Heat Exchanger/Rem. Rad. CFM (m³/min)		N/A
Fuel Consumption	Natural Gas	LP
At 100% of Power Rating: ft3/hr (m3/hr)	1,965 (55.6)	713 (20.2)
At 75% of Power Rating: ft3/hr (m3/hr)	1,529 (43.3)	547 (15.5)
At 50% of Power Rating: ft3/hr (m3/hr)	1102 (31.2)	399 (11.3)
Fuel Inlet Size: NPT		1.50"
Fuel Pressure Required: in. H20 (kPa)		7.00 (1.75) - 11.0 (2.75)
Fluids Capacity		
Total Oil System: gal (lit)		2.00 (7.57)
Engine Jacket Water Capacity: gal (lit)		3.63 (13.72)
System Coolant Capacity: gal (lit)		7.40 (28.0)

All calculations based on natural gas fuel.

Deration Factors: Temperature: Derate 3% per 10°F (5°C) above 77°F (25°C) air inlet temperature. | Altitude: Derate 3% per 1,000 ft (305 m) above 1,200 ft (366 m).

PS150-01 2 of 4

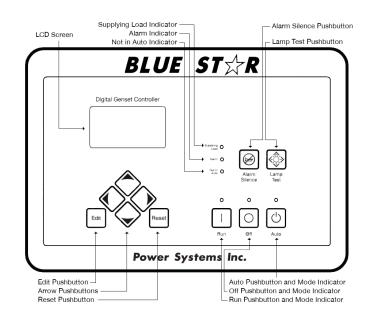
150 kWe



DGC-2020 Control Panel

Standard Features

- ▶ Digital Metering
- ▶ Engine Parameters
- ▶ Generator Protection Functions
- ▶ Engine Protection
- ► CAN Bus (J1939) ECU Communications
- ▶ Windows-Based Software
- ▶ Multilingual Capability
- ▶ Remote Communications to RDP-110 Remote Annunciator
- ▶ 16 Programmable Contact Inputs
- ▶ 15 Contact Outputs
- ▶ RS485 Communicator Interface
- ▶ UL Recognized, CSA Certified, CE Approved
- ▶ Event Recording
- ▶ IP 54 Front Panel Rating with Integrated Gasket
- ▶ NFPA 110 Level 1 Compatible

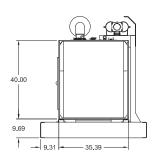


Weights / Dimensions / Sound Data

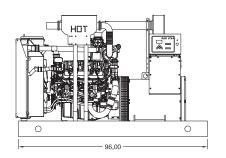
	LxWxH	Weight lbs
OPU	96 x 54 x 62 in	2,950
Level 1	112 x 54 x 80 in	3,775
Level 2	112 x 54 x 80 in	3,825
Level 3	152 x 54 x 80 in	4,100

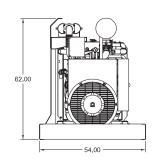
Please allow 6-12 inches for height of exhaust stack.

-	20.38	FUEL STUB-UP AREA 8 X 8		22.50 - 2.00 - 2.00
•				8.63
•				APPROX. BREAKER LOCATION
			-	25.83



	No Load	Full Load
OPU	81 dBA	83 dBA
Level 1	75 dBA	77 dBA
Level 2	71 dBA	73 dBA
Level 3	67 dBA	69 dBA





Drawings based on standard open power 480 volt standby generator. Lengths may vary with other voltages. Subject to change without notice. Sound data as measured at 23 feet (7 meters) in accordance with ISO 8528-10 at standby rating.

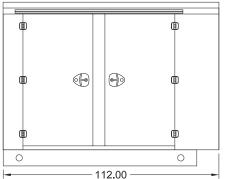
PS150-01 3 of 4

150 kWe



Enclosures

Level 1 & 2 | Side View (Weather Proof)



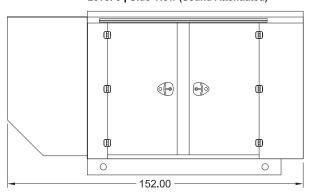
All enclosure models are 200 MPH wind rating certified in accordance with IBC2018 and ASCE/SEI 7-16 standards.

Level 2 & 3 enclosures include sound attenuation foam.

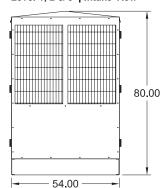
Level 3 enclosure includes frontal sound & exhaust hood.

*Enclosure height does not include exhaust stack.

Level 3 | Side View (Sound Attenuated)



Level 1, 2 & 3 | Intake View



All specification sheet dimensions are represented in inches. Materials and specifications subject to change without notice.



American Owned



American Made

Blue Star Power Systems, Inc.

2250 Carlson Drive North Mankato, Minnesota 56003 Phone + 1 507 345 1776

bluestarps.com

sales@bluestarps.com